




# Danby BARDIGLIO



**2" HEXAGON** 11.25" X 11.18" / .87 SQ.FT. GLBDABAHEX2



**PENNY**11.29" X 11.18" / .88 SQ.FT.
GLBDABAPENNY



MATTE / SHINY FINISH | DOT MOUNTED

## APPLICATIONS + INSTALLATION

	INDOOR	MORTAR/GROUT	OUTDOOR	MORTAR/GROUT
Walls/Backsplashes	RC	СВ	RC	EB
Wet Areas/Shower Walls	RC	СВ	RC	EB
Shower Pans	RC	CB/EB	RC	EB
Pools	RC	EB	RC	EB
Floors	R	СВ	R	EB

R: residential

C: commercial

**CB**: cement based

EB: epoxy based

## **CUTTING + CLEANING**

Use diamond blades designed for cutting glass on a wet saw and a glass coring drill for drilling. Use non-abrasive cleaners only. Avoid acid detergents, chemicals, and other solvents.

## **ADHESIVES**

For standard wall and wet area installation, we recommend Laticrete Gold 253 and/or Platinum 254. For submerged and/or pool installation, C2 mortar must be used, which includes Laticrete Platinum 254 or Epoxy. Please refer to TCNA handbook for a thorough more specific installation method.

## **GROUTING**

## Danby CARRARA



2" HEXAGON 11.25" X 11.18" / .87 SQ.FT. GLBDACRHEX2



**PENNY**11.29" X 11.18" / .88 SQ.FT.
GLBDACRPENNY

MATTE / SHINY FINISH | DOT MOUNTED

#### APPLICATIONS + INSTALLATION

	INDOOR	MORTAR/GROUT	OUTDOOR	MORTAR/GROUT
Walls/Backsplashes	RC	СВ	RC	EB
Wet Areas/Shower Walls	RC	СВ	RC	EB
Shower Pans	RC	CB/EB	RC	EB
Pools	RC	EB	RC	EB
Floors	RC*	СВ	RC*	EB

R: residential

C: commercial

**CB**: cement based

EB: epoxy based

\*: DCOF >0.42

## **CUTTING + CLEANING**

Use diamond blades designed for cutting glass on a wet saw and a glass coring drill for drilling. Use non-abrasive cleaners only. Avoid acid detergents, chemicals, and other solvents.

## **ADHESIVES**

For standard wall and wet area installation, we recommend Laticrete Gold 253 and/or Platinum 254. For submerged and/or pool installation, C2 mortar must be used, which includes Laticrete Platinum 254 or Epoxy. Please refer to TCNA handbook for a thorough more specific installation method.

## GROUTING


# Danby CALACATTA



2" HEXAGON 11.25" X 11.18" / .87 SQ.FT. GLBDACTHEX2



**PENNY**11.29" X 11.18" / .88 SQ.FT.
GLBDACTPENNY



MATTE FINISH | DOT MOUNTED

## APPLICATIONS + INSTALLATION

	INDOOR	MORTAR/GROUT	OUTDOOR	MORTAR/GROUT
Walls/Backsplashes	RC	СВ	RC	EB
Wet Areas/Shower Walls	RC	СВ	RC	EB
Shower Pans	RC	CB/EB	RC	EB
Pools	RC	EB	RC	EB
Floors	RC*	СВ	RC*	EB

R: residential

C: commercial

**CB**: cement based

EB: epoxy based

\*: DCOF >0.42

## **CUTTING + CLEANING**

Use diamond blades designed for cutting glass on a wet saw and a glass coring drill for drilling. Use non-abrasive cleaners only. Avoid acid detergents, chemicals, and other solvents.

## **ADHESIVES**

For standard wall and wet area installation, we recommend Laticrete Gold 253 and/or Platinum 254. For submerged and/or pool installation, C2 mortar must be used, which includes Laticrete Platinum 254 or Epoxy. Please refer to TCNA handbook for a thorough more specific installation method.

## **GROUTING**

## Danby CALACATTA





1" HEXAGON 11.85" X 11.41" / .95 SQ.FT. GLBDACTHEX1



2" SQUARE 12.24" X 12.24" / 1.05 SQ.FT. GLBDACT22

MATTE FINISH | DOT MOUNTED

## APPLICATIONS + INSTALLATION

	INDOOR	MORTAR/GROUT	OUTDOOR	MORTAR/GROUT
Walls/Backsplashes	RC	СВ	RC	EB
Wet Areas/Shower Walls	RC	СВ	RC	EB
Shower Pans	RC	CB/EB	RC	EB
Pools	RC	EB	RC	EB
Floors	RC*	СВ	RC*	EB

R: residential

C: commercial

**CB**: cement based

EB: epoxy based

\*: DCOF >0.60

## **CUTTING + CLEANING**

Use diamond blades designed for cutting glass on a wet saw and a glass coring drill for drilling. Use non-abrasive cleaners only. Avoid acid detergents, chemicals, and other solvents.

#### **ADHESIVES**

For standard wall and wet area installation, we recommend Laticrete Gold 253 and/or Platinum 254. For submerged and/or pool installation, C2 mortar must be used, which includes Laticrete Platinum 254 or Epoxy. Please refer to TCNA handbook for a thorough more specific installation method.

## **GROUTING**

# Danby STATUARIO



2" HEXAGON 11.25" X 11.18" / .87 SQ.FT. GLBDASTHEX2



PENNY

11.29" X 11.18" / .88 SQ.FT.

GLBDASTPENNY



MATTE FINISH | DOT MOUNTED

## APPLICATIONS + INSTALLATION

	INDOOR	MORTAR/GROUT	OUTDOOR	MORTAR/GROUT
Walls/Backsplashes	RC	СВ	RC	EB
Wet Areas/Shower Walls	RC	СВ	RC	EB
Shower Pans	RC	CB/EB	RC	EB
Pools	RC	EB	RC	EB
Floors	RC*	СВ	RC*	EB

R: residential

C: commercial

**CB**: cement based

EB: epoxy based

\*: DCOF >0.42

## **CUTTING + CLEANING**


Use diamond blades designed for cutting glass on a wet saw and a glass coring drill for drilling. Use non-abrasive cleaners only. Avoid acid detergents, chemicals, and other solvents.

## **ADHESIVES**

For standard wall and wet area installation, we recommend Laticrete Gold 253 and/or Platinum 254. For submerged and/or pool installation, C2 mortar must be used, which includes Laticrete Platinum 254 or Epoxy. Please refer to TCNA handbook for a thorough more specific installation method.

## **GROUTING**

## Danby STATUARIO





**1" HEXAGON**11.85" X 11.41" / .95 SQ.FT.
GLBDASTHEX1



2" SQUARE 12.24" X 12.24" / 1.05 SQ.FT. GLBDAST22

MATTE FINISH | DOT MOUNTED

## APPLICATIONS + INSTALLATION

	INDOOR	MORTAR/GROUT	OUTDOOR	MORTAR/GROUT
Walls/Backsplashes	RC	СВ	RC	EB
Wet Areas/Shower Walls	RC	СВ	RC	EB
Shower Pans	RC	CB/EB	RC	EB
Pools	RC	EB	RC	EB
Floors	RC*	СВ	RC*	EB

R: residential

C: commercial

**CB**: cement based

EB: epoxy based

\*: DCOF >0.60


## **CUTTING + CLEANING**

Use diamond blades designed for cutting glass on a wet saw and a glass coring drill for drilling. Use non-abrasive cleaners only. Avoid acid detergents, chemicals, and other solvents.

## **ADHESIVES**

For standard wall and wet area installation, we recommend Laticrete Gold 253 and/or Platinum 254. For submerged and/or pool installation, C2 mortar must be used, which includes Laticrete Platinum 254 or Epoxy. Please refer to TCNA handbook for a thorough more specific installation method.

## **GROUTING**





BRILLIANTE is 98% recycled molten glass material, sustainable, and eco-friendly. Some inherent characteristics from standard production include irregular edges, rustic surface, and small variations in size and squareness. These slight size and shape variations can affect the grout joint appearance and enhance the natural aspects of this product. Use constitutes acceptance. You can also expect color variation from production run to production run.